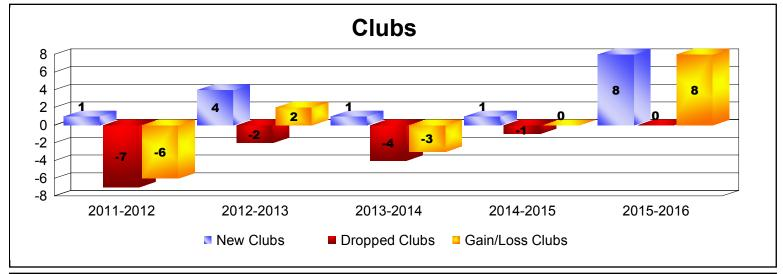
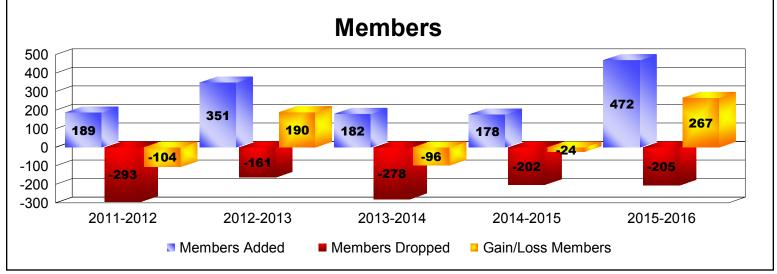
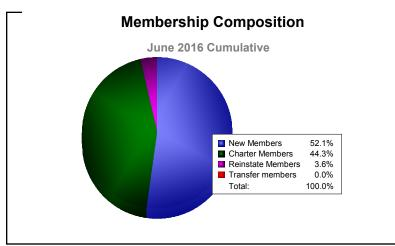
District H 2

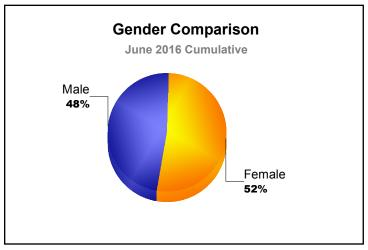
As of June 2016 Cumulative

Year	New Clubs	Dropped Clubs	Gain/ Loss Clubs	New Members	Charter Members	Reinstate Members	Transfer Members	Total Member Added	Total Members Dropped	Gain/ Loss Members
2011-2012	1	-7	-6	106	41	41	1	189	-293	-104
2012-2013	4	-2	2	216	100	31	4	351	-161	190
2013-2014	1	-4	-3	125	31	25	1	182	-278	-96
2014-2015	1	-1	0	129	26	20	3	178	-202	-24
2015-2016	8	0	8	246	209	17	0	472	-205	267
Average	3	-3	0	164	81	27	2	274	-228	47









MBR0065 Page 1 of 1 9/15/2016 10:46:38AM